

# **STABIFLEX**



(1) Natural frequency : 6 to 11 Hz

## DESCRIPTION

The STABIFLEX mounting comprises a conical rubber section bonded between inner and outer metal parts.

- Centre axis with threaded hole.
- Square (4 holes) or diamond base (2 holes) with clearance hole.
- Bonded natural rubber, anti-slip bead.
- Cup to protect the rubber and distribute the load.

### **OPERATION**

The design of the STABIFLEX mounting gives the following basic characteristics :

- Axial elasticity two or three times higher than radial elasticity.
- The rubber works in shear/compression.
- Progressive buffer against shocks or accidental overload.
- Anti-slip (may be placed directly on the ground).

#### Advantages :

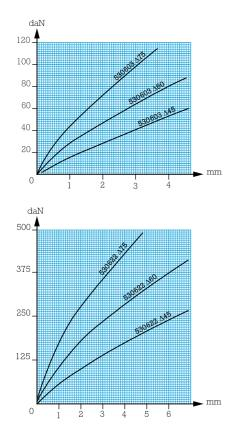
- The machine may be placed with its mountings directly on the ground.
- Speed of fixing.
- Easy movement of suspended machinery.
- Rubber protected against harmful liquids.
- Extensive range : 3 hardnesses of rubber for 5 existing types, allowing the mounting to be optimised as a function of the load and forcing frequency.
- May be used with an anti-rebound washer.

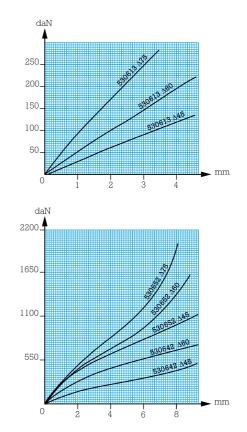
#### **Recommendations :**

- In order not to affect the performances of the mounting system, all external connections must be flexible.
- STABIFLEX mountings must be fitted so that the vibration input is in the axial direction.
- (1) Natural frequencies with max/min loads, see : OPERATING CHARACTERISTICS.

**5**/

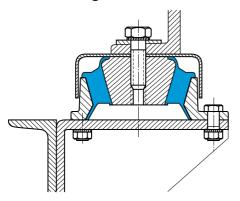
#### LOAD/DEFLECTION CURVES IN AXIAL COMPRESSION

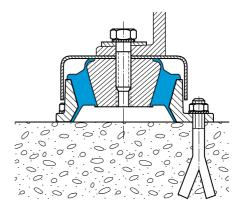




## ASSEMBLY

• Standard fixing methods

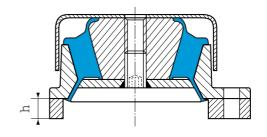




#### • Fixing with anti-rebound washer

- The anti-rebound washer (not supplied) is fixed to the lower side of the centre axis.
- In this case, do not forget to fit a spacer. Spacer thickness required :

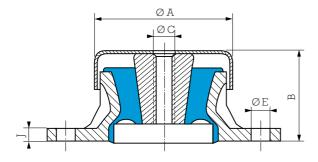
530603	h : 2 mm
530613	h : 4 mm
530622	h : 7 mm
530642	h:14 mm
530652	h:14 mm

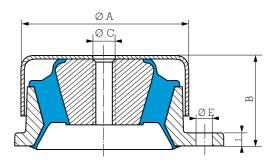


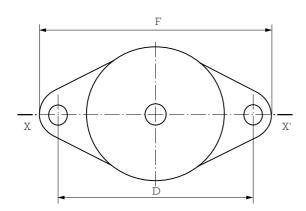
All our mountings are identified by conventional markings, either a paint spot or figures indicating the hardness : grey = hardness 45, green = hardness 60, blue = hardness 75.

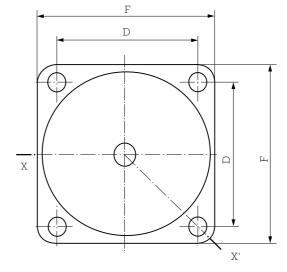
5

# DIMENSIONS









STABIFLEX - diamond base

STABIFLEX - square base

Туре	Reference	Hardness	ØA	В	øс	D	Е	F	J	Weight
туре	IVELETELICE I	TIATUITESS	mm	mm	00	mm	mm	mm	mm	g
Diamond base	530603	45.60.75	69	41	M12	98	9	114	6	250
	530613	45.60.75	84	51	M12	115	11	137	7	450
Square base	530622	45.60.75	100	52	M12	90	11	114	7	1000
	530642	45.60	133	71	M16	114	13	144	9	2300
	530652*	45.60.75	133	71	M16	114	13	144	9	2700

 $\ast$  Part identified by the letter "R" (reinforced)

See current price list for availability of items.

# **OPERATING CHARACTERISTICS**

Nominal static load daN	Deflection mm	Reference	Hardness
10 - 42	3.5	530603	45
15 - 60	3	530603	60
20 - 93	3.5	530613	45
30 - 125	4	530603	75
40 - 165	3.5	530613	60
50 - 210	5	530622	45
65 - 260	3	530613	75

Nominal static load daN	Deflection mm	Reference	Hardness
65 - 275	4.5	530622	60
95 - 380	3.5	530622	75
110 - 450	8	530642	45
175 - 700	8	530642	60
250 - 1000	8	530652	45
325 - 1300	8	530652	60
450 - 1800	8	530652	75

